ORIGINAL ARTICLE

Satisfaction With Male-to-Female Gender Reassignment Surgery

Results of a Retrospective Analysis

Jochen Hess, Roberto Rossi Neto, Leo Panic, Herbert Rübben, Wolfgang Senf

SUMMARY

Background: The frequency of gender identity disorder is hard to determine; the number of gender reassignment operations and of court proceedings in accordance with the German Law on Transsexuality almost certainly do not fully reflect the underlying reality. There have been only a few studies on patient satisfaction with male-to-female gender reassignment surgery.

<u>Methods</u>: 254 consecutive patients who had undergone male-to-female gender reassignment surgery at Essen University Hospital's Department of Urology retrospectively filled out a questionnaire about their subjective postoperative satisfaction.

<u>Results</u>: 119 (46.9%) of the patients filled out and returned the questionnaires, at a mean of 5.05 years after surgery (standard deviation 1.61 years, range 1–7 years). 90.2% said their expectations for life as a woman were fulfilled postoperatively. 85.4% saw themselves as women. 61.2% were satisfied, and 26.2% very satisfied, with their outward appearance as a woman; 37.6% were satisfied, and 34.4% very satisfied, with the functional outcome. 65.7% said they were satisfied with their life as it is now.

<u>Conclusion</u>: The very high rates of subjective satisfaction and the surgical outcomes indicate that gender reassignment surgery is beneficial. These findings must be interpreted with caution, however, because fewer than half of the questionnaires were returned.

► Cite this as:

Hess J, Rossi Neto R, Panic L, Rübben H, Senf W: Satisfaction with male-to-female gender reassignment surgery—results of a retrospective analysis. Dtsch Arztebl Int 2014; 111: 795–801. D0I: 10.3238/arztebl.2014.0795

Department of Urology at the University Hospital Essen: Dr. med. Hess, Dr. med. Rossi Neto, Dr. med. Panic, Prof. Dr. med. Dr. h.c. Rübben

Clinica Urologia, General Hospital Ernesto Simoes Filho, Salvador, Brasilien: Dr. med. Rossi Neto

Department of Psychosomatic Medicine and Psychotherapy, University of Essen: Prof. Dr. med. em. Senf

luturally, gender is considered an obvious. Junambiguous dichotomy. The term "gender identity" denotes the consistency of one's emotional and cognitive experience of one's own gender and the objective manifestations of a particular gender. In gender identity disorder, one's own anatomical sex is objectively perceived but is felt to be alien, whereas the term "gender incongruence" refers to a difference between an individual's gender identity and prevailing cultural norms. Finally, gender dysphoria is the suffering that results. The treatment guidelines of the World Professional Association of Transgender Health (WPATH) state that gender identity need not coincide with anatomical sex as determined at birth. Transgender identity should therefore be considered neither negative nor pathological (1). Unfortunately, gender incongruence often leads to discrimination against the affected individual, which can favor the development of psychological complaints such as anxiety disorders and depression (2-4). While some transgender individuals are able to realize their gender identity without surgery, for many gender reassignment surgery is an essential, medically necessary step in the treatment of their gender dysphoria (5). Research conducted to date has shown that gender reassignment surgery has a positive effect on subjective wellbeing and sexual function (2, 6, 7). The surgical procedure (penile inversion with sensitive clitoroplasty) is described in eBox 1.

Prevalence

No official figures are available on the prevalence of transgender or gender-nonconforming individuals, and it is very difficult to arrive at a realistic estimate. There is no central reporting register in Germany. Furthermore, figures for those who seek medical help for gender dysphoria would in any case give only an imprecise idea of the true prevalence. The global prevalence of transgender individuals has been estimated at approximately 1 per 11 900 to 1 per 45 000 for male-to-female individuals and approximately 1 per 30 400 to 1 per 200 000 for female-to-male individuals (1). Weitze and Osburg estimate prevalence in Germany at 1 per 42 000 (8). In contrast, De Cuypere et al. (9) suppose a prevalence of 1 per 12 900 for Belgium. Biosnich et al. (10) estimate

uthor	Year	Country	MTF	FTM	MTF:FTM ratio (rounded)	
			(per '	(per 100 000)		
Pauly (31)	1968	USA	1.0	0.25	4:1	
Walinder (32)	1968	Sweden	2.7	1.0	3:1	
Hoenig and Kenna (33)	1974	UK	3.0	0.93	3:1	
Ross et al. (34)	1981	Australia	4.2	0.67	6:1	
O'Gorman (35)	1982	Ireland	1.9	-	3:1	
Tsoi (36)	1988	Singapore	35.1	12.0	3:1	
Ekland et al. (37)	1988	Netherlands	18.0	54.0	3:1	
van Kesteren et al. (11)	1996	Netherlands	8.8	3.2	3:1	
Landén et al. (38)	1996	Sweden	-	-	3:1	
Weitze and Osburg (8)	1996	Germany	2.4	1.0	2:1	
Wilson et al. (39)	1999	Scotland	13.4	3.2	4:1	
Garrels et al. (12)	2000	Germany	-	-	1:1	
Haraldsen and Dahl (40)	2000	Norway	-	-	1:1	
Olsson and Moller (e1)	2003	Sweden	-	-	2:1	
Gomez-Gil et al. (e2)	2006	Spain	4.7	2.1	2:1	
de Cuypere et al. (9)	2007	Belgium	7.7	3.0	3:1	
Vujovic et al. (e3)	2009	Serbia	0.9	0.9	1:1	
Coleman et al. (1)	2012	Global	8.4	2.2	4:1	

TABLE 1

MTF: male-to-female; FTM: female-to-male

prevalence among US veterans at 1 per 4366. This compares to an estimated prevalence of 1 per 23 255 in the general population. Even if percentages of transgender individuals in different parts of the world are comparable, it is highly likely that cultural differences will lead to differing behavior and expression of gender identity, resulting in differing levels of gender dysphoria (1). The ratio of maleto-female to female-to-male transgender individuals varies greatly. Although it was given as approximately 3:1 by van Kesteren (11), it is 2.3:1 according to Weitze and Osburg (8) and 1.4:1 according to Dhejne (3). Garrels (12) found a gradual decrease in the difference between the two figures in Germany, with the ratio decreasing from 3.5:1 (in the 1950s and 60s) to 1.2:1 (1995 to 1998) (Table 1).

Criteria for diagnosis

Transsexualism is primarily a problem of gender identity (transidentity) or gender role (transgenderism) rather than of sexuality (13). In Germany, it is diagnosed according to ICD-10 (10^{th} revision of the International Statistical Classification of Diseases and Related Health Problems).

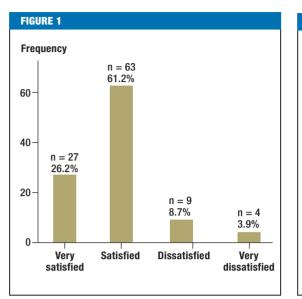
Criteria for diagnosis include the following:

• Feeling of unease or not belonging to biological gender

- Desire to live and be accepted as a member of the opposite sex
- Presence of this desire for at least two years persistently
- Wish for hormonal treatment and surgery
- Not a symptom of another mental disorder
- Not associated with intersex, genetic, or gender chromosomal abnormalities.

Psychological aspects of transsexualism

According to Senf, no disruption to an individual's identity is comparable in scale to the development of transsexualism (14). Transsexualism is a dynamic, biopsychosocial process which those affected cannot escape. An affected individual gradually becomes aware that he or she is living in the wrong body. The feeling of belonging to the opposite sex is experienced as an unchangeable, unequivocal identity (14, 15). The individual therefore strives to change his or her inner identity. This change is associated with a change in psychosocial role, and in most cases with hormonal and/or surgical reassignment of the body to the desired gender (14). Coping with the development of transsexualism poses enormous challenges to those affected and often leads to a considerable psychological burden. In some cases this results in mental illness. Transsexualism itself need not lead to a mental disorder (14).





Psychotherapeutic support is beneficial and is a major part of standard treatment and the examination of transsexual individuals in Germany (15).

Methods

Aim

This study aimed to evaluate the effect of male-tofemale gender reassignment surgery on the satisfaction of transgender patients.

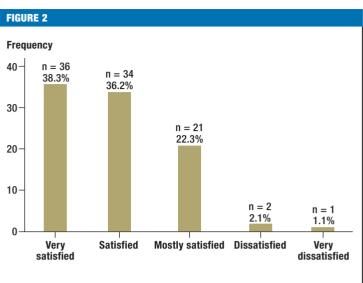
Data collection

Retrospective inquiry involved consecutive inclusion of 254 patients who had undergone male-to-female gender reassignment surgery involving penile inversion vaginoplasty at Essen University Hospital's Department of Urology between 2004 and 2010. All patients received a questionnaire *(eBox 2)* by post, with a franked return envelope. The questions were contained within a follow-up questionnaire developed by Essen University Hospital's Department of Urology (16). Because the process was anonymized, patients who had not sent back the questionnaire could not be contacted. The diagnosis of "transidentity" had been made previously following specialized medical examination and in accordance with ICD-10.

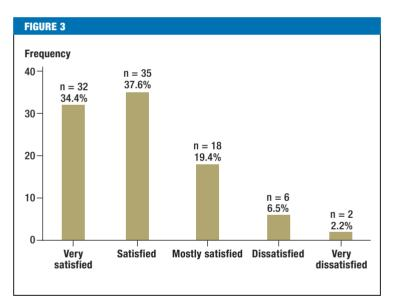
Statistics

Statistical evaluation was performed using SPSS (Statistical Package for the Social Sciences, 17.0). Correlation analyses were performed using SAS (Statistical Analysis System, 9.1 for Windows). The distribution of categorical and ordinal data was described using absolute and relative frequencies. Fisher's exact test was used to compare categorical and ordinal variables in independent samples. The Mann–Whitney U-test was used to compare satisfaction scale distribution of





How satisfied are you with the aesthetic outcome of your surgery? (94 responses)



How satisfied are you with the functional outcome of your surgery? (93 responses)

two independent samples. This nonparametric test was used in preference to the *t*-test because the Shapiro–Wilk test indicated that distribution was not normal. Spearman's correlation analysis was performed.

Results

A total of 119 completed questionnaires were returned, all of which were included in the evaluation. This represents a response rate of 46.9%. Because the questionnaires were anonymous, no data on patients' ages could be obtained. The average age of a comparable cohort of patients at Essen University Hospital's

MEDICINE

TABLE 2

Overview of subjective satisfaction (by number of study participants)

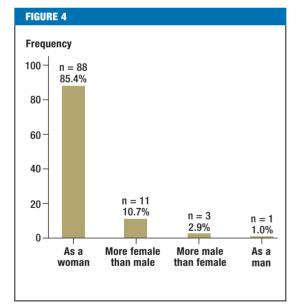
Author	Year	No. (MTF/FTM)	Country	;	Satisfaction (%)		
				Functional ^{*1}	Aesthetic ^{*2}	Overall	(%)
Imbimbo et al. (20)	2009	139 (139/0)	Italy	56	78	94	-
Hess et al.	2014	119 (119/119)	Germany	91	97	96	47
Perovic et al. (e4)	2000	89 (89/0)	Serbia	87	87	-	-
Happich et al. (21)	2006	56 (33/23)	Germany	-	82	>90	48
Löwenberg et al. (19)	2010	52 (52/0)	Germany	84	94	69	49
Salvador et al. (e5)	2012	52 (52/0)	Brazil	88	-	100	75
Johansson et al. (e6)	2010	42 (25/17)	Sweden	-	-	95	70
Hepp et al. (22)	2002	33 (22/11)	Switzerland	80	75	-	70
de Cuypere et al. (2)	2005	32 (32/0)	Belgium	79	86	-	-
Krege et al. (16)	2001	31 (31/0)	Germany	76	94	-	67
Amend et al. (e7)	2013	24 (24/0)	Germany	100	100	-	-
Blanchard et al. (e8)	1987	22 (22/0)	Canada	73	90	-	-
Giraldo et al. (e9)	2004	16 (16/0)	Spain	100	100	_	-

^{*1}Functional satisfaction includes satisfaction with depth and breadth of the neovagina and satisfaction with penetration or intercourse

^{*2}Aesthetic satisfaction includes satisfaction with appearance of external genitalia

MTF: male-to-female; FTM: female-to-male

How do you see yourself today? (103 responses)



Department of Urology between 1995 and 2008 (17) was 36.7 years (16 to 68 years). The median time since surgery was 5.05 years (standard deviation: 1.6 years; range: 1 to 7 years). Not all patients had completed the questionnaire in full, so for some questions the total number of responses is not 119.

Following surgery, 63 of 103 patients (61.2%) were satisfied with their outward appearance as women, and a further 27 (26.2%) were very satisfied *(Figure 1).*

45.5% (n = 50) were very satisfied with the gender reassignment surgery process, 30% (n = 33) satisfied, 22.7% (n = 25) mostly satisfied, and 1.8% (n = 2) dissatisfied. *Figure 2* shows the high rates of subjective satisfaction with the aesthetic outcome of surgery. Overall, approximately three-quarters (70 of 94 responses) reported that they were satisfied or very satisfied. A further 21 (22.3%) were mostly satisfied. Figures for satisfaction with the functional outcome of surgery were similar (*Figure 3*). A total of 67 of 93 respondents (72%) were satisfied or very satisfied. A further 18 patients (19.4%) were mostly satisfied. *Table 2* compares the rates of subjective satisfaction with aesthetic and functional outcome with other studies.

In order to gather information on patients' general satisfaction with their lives, they were asked to place themselves on a Likert scale ranging from 1 ("very dissatisfied") to 10 ("very satisfied"). Of the total of 102 respondents, 7 (6.9 percent) selected scores from 1 to 3 $(2 \times 1, 1 \times 2, 4 \times 3)$ and 39 (38.2%) scores from 4 to 7 $(4 \times 4, 16 \times 5, 8 \times 6, 11 \times 7)$. 56 patients (54.9%) placed themselves in the top third $(32 \times 8, 13 \times 9, 11 \times$ 10). 88 of 103 participants (85.4%) felt completely female following surgery, and 11 (10.7%) mostly female (Figure 4). 69 of 102 women (67.6%) saw themselves as fully accepted as women by society, 25 (24.5%) mostly, and 6 (5.9%) rarely. Two women (2.0%) were not sure of their answer to this question. Of 95 respondents, 65 (68.4%) answered with a clear "Yes" that their life had become easier since surgery. 14 (14.7%) found life somewhat easier, 9 (9.5%) somewhat harder, and 7 (7.4%) harder. Expectations of life as a woman were completely fulfilled for 51 of 102 (50.0%) women, and mostly for 41 (40.2%). The expectations of 6 (5.9%) patients were mostly not fulfilled, and those of 4 (3.9%) were not fulfilled at all.

There was a correlation between self-perception as a woman ("How do you see yourself today?") and perceived acceptance by society (r = 0.495; p < 0.01). There was also a correlation between self-perception and answers to whether life had become easier since surgery (r = 0.375; p < 0.01) and whether expectations of life as a woman had been fulfilled (r = 0.419; p < 0.01). Patients who saw themselves completely as women reported higher scores for current satisfaction with their lives than patients who only saw themselves as more female than male (r = 0.347; p < 0.01).

Patients were asked how easy they found it to achieve orgasm. A total of 91 participants answered this question: 75 (82.4%) reported that they could achieve orgasm. Of these, 19 (20.9%) still achieved orgasm very easily, 39 (42.9%) usually easily, and 17 (18.7%) rarely easily. Participants were also asked to compare their experience of orgasm before and after surgery (more intense/the same/less intense). Over half of those who answered this question (43 of 77, 55.8%) experienced more intense orgasm postoperatively, and 16 patients (20.8%) experienced the same intensity.

Discussion

According to Sohn et al. (18), subjective satisfaction rates of 80% can be expected following gender reassignment surgery. Löwenberg (19) reported 92% general satisfaction with the outcome of gender reassignment surgery. The study by Imbimbo et al. (20) found a similarly high satisfaction rate (94%); however, subjective assessment of general satisfaction and the question of whether or not patients regretted the decision to undergo gender reassignment surgery were queried in one combined question. It is likely that most patients do not actually regret their decision to undergo surgery, even though general postoperative satisfaction is limited. Löwenberg's figures also show this (19): 69% of those asked were satisfied with their overall life situation, but 96% would opt for surgery again. In the authors' own study population, general satisfaction with surgery was achieved in 87.4% of patients. Regardless of surgical results, over half of patients (54.9%) were in the top third ("completely satisfied") and a further 38.2% in the middle third ("fairly satisfied") of the general life satisfaction scale.

A retrospective survey performed by Happich (21) found more than 90% satisfaction with gender reassignment. Sexual experience following surgery is a very important factor in satisfaction with gender reassignment. It depends essentially on the functionality of the neovagina. Figures for satisfaction with functional outcome range from 56% to 84% (16, 19, 20, 22, 23). In the authors' population, satisfaction with function was 72% ("very satisfied" and "satisfied") or 91.4% (including also "mostly satisfied"). According to Happich (21), satisfaction with sexual experience is positively

Ability to achieve orgasm following male-to-female gender reassignment surgery (by number of study participants)

Author	Year	No. of patients (n)	Able to achieve orgasm (%)	
Lawrence (e10)	2005	232	85	
Lawrence (e11)	2006	226	78	
Hess et al.	2014	119	82	
Perovic et al. (e4)	2000	89	82	
Goddard et al. (30)	2007	64	48	
Hage and Karim (e12)	1996	59	80	
Salvador et al. (e5)	2012	52	88	
Eicher et al. (e13)	1991	50	82	
Bentler (e14)	1976	42	67	
Jarrar et al. (e15)	1996	37	60	
de Cuypere et al. (2)	2005	32	50	
Krege et al. (16)	2001	31	87	
Selvaggi et al. (e16)	2007	30	85	
Rehman et al. (24)	1999	28	79	
Amend et al. (e7)	2013	24	96	
van Noort and Nicolai (e17)	1993	22	82	
Blanchard et al. (e8)	1987	22	82	
Eldh (e18)	1993	20	100	
Schroder and Carroll (e19)	1999	17	66	
Rakic et al. (e20)	1996	16	63	
Ross and Need (e21)	1989	14	85	
Lief and Hubschman (e22)	1993	14	29	
Giraldo et al. (e9)	2004	16	100	
Lindemalm et al. (e23)	1986	13	46	
Rubin (e24)	1993	13	92	
Stein et al. (e25)	1990	10	80	
Freandt et al. (e26)	1993	10	70	

correlated with satisfaction with outcome of surgery. Other studies (16, 23–25) have also found surgical outcome to be one of the essential factors in postoperative satisfaction. Löwenberg (19) also found a correlation between satisfaction with surgery and satisfaction with aesthetic appearance of the external genitalia. In our study, almost all patients (98.2%) were satisfied with the gender reassignment surgery process (n = 50, 45.5% "very satisfied"; n = 33, 30% "satisfied"; n = 25, 22.7% "mostly satisfied").

The Imbimbo et al. working group (20) reported 78% satisfaction with aesthetic appearance of the neogenitalia (36% "very satisfied," 32% "satisfied," 10% "mostly satisfied"). Happich found 82.1% satisfaction with outcome of surgery (46 of 56 patients). Of these, 33.9% of patients reported high satisfaction and 48.2% good to medium satisfaction (21). A similar value was obtained in the survey by Hepp et al. (22). Löwenberg (19) found higher values (94%) for satisfaction with aesthetic outcome of surgery. This population included 106 male-to-female transgender individuals who underwent surgery at Essen University Hospital's Department of Urology between 1997 and 2003. In the population described here (254 patients, 2004 to 2010) satisfaction with aesthetic outcome was still higher (96.8%).

Orgasm was possible for 82.4% of study participants. The ability to achieve orgasm was lower than in an earlier study population (16). Figures in the literature vary widely (29% to 100%) and sometimes include small case numbers (*Table 3*). Overall, the figures for this study match those of comparable studies of a similar size. Finally, it is not clear why more than half the participants experienced orgasm more intensely following surgery than preoperatively. One possible explanation is that postoperatively patients were able to experience orgasm in a body that matched their perception.

Limitations

The response rate of less than 50% must be mentioned as a shortcoming of this study. This may have led to a bias in the results. If all patients who did not take part in the survey were dissatisfied, up to 50.1% and 54.6% would be dissatisfied with aesthetic or functional outcome respectively. According to Eicher, the suicide rate in transgender individuals following successful surgery is no higher than in the general population (26), so suicide is a very unlikely reason for nonparticipation. Contacting transfemale patients for long-term followup after successful surgery is generally difficult (2, 3, 22, 23, 25, 27, 28). This may be because a patient has moved since successful surgery, for example, (21).

KEY MESSAGES

- At the core of the transsexual experience lies the awareness that one is a member of a realistically perceived anatomical sex (matching of genotype and phenotype), but a subjective feeling of belonging to the other gender.
- Change to the gender inwardly identified with is associated with a change in psychosocial role and in most cases with hormonal and surgical reassignment of the body to the desired gender.
- Although transsexualism itself is not a mental disorder, it can favor the development of mental problems.
- Transsexualism is a dynamic, biopsychosocial process which affected individuals cannot escape.
- The high rates of subjective satisfaction with outward female appearance and with aesthetic and functional outcome of surgery indicate that study participants benefited from gender reassignment surgery.

Postoperative contact is particularly difficult in countries such as Germany which have no central registers. Response rates to surveys in retrospective research are between 19% (28) and 79% (29). Goddard et al. obtained a response rate of 30% in a retrospective survey following gender reassignment surgery (30). A followup survey performed by Löwenberg et al. had a similar response rate, 49% (19). It is also possible that the positive results of our survey represent patients' wish for social desirability rather than the real situation. However, this cannot be verified retrospectively.

Conclusion

Taking into account the limitations mentioned above, the high rates of subjective satisfaction with outward female appearance and with aesthetic and functional outcome of surgery indicate that the study participants benefited from gender reassignment surgery.

Conflict of interest statement

Dr. Hess has received reimbursement of conference fees and travel expenses from AMS American Medical Systems.

The other authors declare that no conflict of interest exists.

Manuscript received on 9 May 2014, revised version accepted on 25 August 2014.

Translated from the original German by Caroline Devitt, M.A.

REFERENCES

- Coleman E, Bockting W, Botzer M, et al.: Standards of care for the health of transsexual, transgender, and gender-nonconforming people, Version 7. Int J Transgend 2012; 13: 67.
- 2. de Cuypere G, T'Sjoen G, Beerten R, et al.: Sexual and physical health after sex reassignment surgery. Arch Sex Behav 2005, 34: 679–90.
- Dhejne C, Lichtenstein P, Boman M, Johansson ALV, Långström N, Landén M: Long-term follow-up of transsexual persons undergoing sex reassignment surgery: Cohort Study in Sweden. PLoS One 2011; 6: 8.
- Hepp U, Kraemer B, Schnyder U, Miller N, Delsignore A: Psychiatric comorbidity in gender identity disorder. J Psychosom Res 2005; 58: 259–61.
- Hage JJ, Karim RB: Ought GIDNOS get nought? Treatment options for nontranssexual gender dysphoria. Plast Reconstr Surg 2000; 105: 1222–27.
- Klein C, Gorzalka BB: Sexual functioning in transsexuals following hormone therapy and genital surgery: a review. J Sex Med 2009; 6: 2922–39.
- Gijs L, Brewaeys A: Surgical treatment of gender dysphoria in adults and adolescents: Recent developments, effectiveness, and challenges. Annu Rev Sex Res 2007; 18:1.
- Weitze C, Osburg S: Transsexualism in Germany: empirical data on epidemiology and application of the German Transsexuals' Act during its first ten years. Arch Sex Behav 1996; 25: 409–25.
- de Cuypere G, van Hemelrijck M, Michel A, et al.: Prevalence and demography of transsexualism in Belgium. Eur Psychiatry 2007; 22: 137–41.
- Biosnich JR, Brown GR, Shipherd JC, Kauth M, Piegari RI, Bossart RM: Prevalence of gender identity disorder and suicide risk among transgender veterans utilizing veterans health administration care. Am J Public Health 2013; 103: 6.
- van Kesteren PJ, Gooren LJ, Megens JA: An epidemiological and demographic study of transsexuals in the Netherlands. Arch Sex Behav 1996; 25: 589–600.

- 12. Garrels L, Kockott G, Michael N, et al.: Sex ratio of transsexuals in Germany: The development over three decades. Acta Psychiatr Scand 2000; 102: 445–8.
- Pichlo HG: Leistungsrechtliche und sozialmedizinische Kriterien f
 ür somatische Behandlungsma
 ßnahmen bei Transsexualismus: Neue MDK-Begutachtungsanleitung. Blickpunkt der Mann 2010; 8: 8.
- 14. Senf W: Transsexualität. Psychotherapeut 2008; 53: 12.
- 15. Becker S, Bosinski HAG, Clement U, et al.: Behandlung und Begutachtung von Transsexuellen Standards der Deutschen Gesellschaft für Sexualforschung, der Akademie für Sexualmedizin und der Gesellschaft für Sexualwissenschaft. Psychotherapeut 1997; 42: 7.
- 16. Krege S, Bex A, Lummen G, Rubben H: Male-to-female transsexualism: a technique, results and long-term follow-up in 66 patients. BJU Int 2001; 88: 396–402.
- Rossi Neto R, Hintz F, Krege S, Rübben H, vom Dorp F: Gender reassignment surgery—a 13 year review of surgical outcomes. Int Braz J Urol 2012; 38: 10.
- Sohn MH, Hatzinger M, Wirsam K: Operative Genitalangleichung bei Mann-zu-Frau-Transsexualität: Gibt es Leitlinien oder Standards? [Genital reassignment surgery in male-to-female transsexuals: do we have guidelines or standards?]. Handchir Mikrochir Plast Chir 2013; 45: 207–10.
- Löwenberg H, Lax H, Neto RR, Krege S: Complications, subjective satisfaction and sexual experience by gender reassignment surgery in male-to-female transsexual. Z Sexualforsch 2010; 23: 328–47.
- 20. Imbimbo C, Verze P, Palmieri A, et al.: A report from a single institute's 14-year experience in treatment of male-to-female transsexuals. J Sex Med 2009; 6: 2736–45.
- 21. Happich FJ: Postoperative Ergebnisse bei Transsexualität unter besonderer Berücksichtigung der Zufriedenheit – eine Nachuntersuchung. Dissertation Universität Essen-Duisburg 2006.
- Hepp U, Klaghofer R, Burkhard-Kubler R, Buddeberg C: Behandlungsverläufe transsexueller Patienten: Eine katamnestische Untersuchung. [Treatment follow-up of transsexual patients. A catamnestic study]. Nervenarzt 2002; 73: 283–8.
- Eldh J, Berg A, Gustafsson M: Long-term follow up after sex reassignment surgery. Scand J Plast Reconstr Surg Hand Surg Suppl 1997; 31: 39–45.
- 24. Rehman J, Lazer S, Benet AE, Schaefer LC, Melman A: The reported sex and surgery satisfactions of 28 postoperative male-to-female transsexual patients. Arch Sex Behav 1999; 28: 71–89.
- Lawrence AA: Factors associated with satisfaction or regret following male-to-female sex reassignment surgery. Arch Sex Behav 2003; 32: 299–315.
- 26. Eicher W: Transsexualismus: Möglichkeiten und Grenzen der Geschlechtsumwandlung: Stuttgart: Gustav Fischer Verlag 1992.

- 27. Lobato MI, Koff WJ, Manenti C, et al.: Follow-up of sex reassignment surgery in transsexuals: a Brazilian cohort. Arch Sex Behav 2006; 35: 711–5.
- Rauchfleisch U, Barth D, Battegay R: Resultate einer Langzeitkatamnese von Transsexuellen. [Results of long-term follow-up of transsexual patients]. Nervenarzt 1998; 69: 799–805.
- 29. Sorensen T: A follow-up study of operated transsexual males. Acta Psychiatr Scand 1981; 63: 486–503.
- Goddard JC, Vickery RM, Qureshi A, Summerton DJ, Khoosal D, Terry TR: Feminizing genitoplasty in adult transsexuals: early and long-term surgical results. BJU Int 2007; 100: 607–13.
- 31. Pauly IB: The current status of the change of sex operation. J Nerv Ment Dis 1968; 147: 460–71.
- 32. Walinder J: Transsexualism: definition, prevalence and sex distribution. Acta Psychiatr Scand Suppl 1968; 203: 255–8.
- Hoenig J, Kenna JC: The prevalence of transsexualism in England and Wales. Br J Psychiatry 1974; 124: 181–90.
- Ross MW, Walinder J, Lundstrom B, Thuwe I: Cross-cultural approaches to transsexualism. A comparison between Sweden and Australia. Acta Psychiatr Scand 1981; 63: 75–82.
- 35. O'Gorman EC: A retrospective study of epidemiological and clinical aspects of 28 transsexual patients. Arch Sex Behav 1982; 11: 231–6.
- Tsoi WF: The prevalence of transsexualism in Singapore. Acta Psychiatr Scand 1988; 78: 501–4.
- 37. Eklund PL, Gooren LJ, Bezemer PD: Prevalence of transsexualism in The Netherlands. Br J Psychiatry 1988; 152: 638–40.
- Landén M, Walinder J, Lundstrom B: Prevalence, incidence and sex ratio of transsexualism. Acta Psychiatr Scand 1996; 93: 221–3.
- Wilson P, Sharp C, Carr S: The prevalence of gender dysphoria in Scotland: a primary care study. Br J Gen Pract 1999; 49: 991–2.
- 40. Haraldsen IR, Dahl AA: Symptom profiles of gender dysphoric patients of transsexual type compared to patients with personality disorders and healthy adults. Acta Psychiatr Scand 2000; 102: 276–81.

Corresponding author:

Dr. med. Jochen Hess Klinik für Urologie, Universitätsklinikum Essen Hufelandstr. 55 45122 Essen Germany jochen.hess@uk-essen.de



For eReferences please refer to: www.aerzteblatt-international.de/ref4714

eBoxes: www.aerzteblatt-international.de/14m0795

ORIGINAL ARTICLE

Satisfaction With Male-to-Female Gender Reassignment Surgery

Results of a Retrospective Analysis

Jochen Hess, Roberto Rossi Neto, Leo Panic, Herbert Rübben, Wolfgang Senf

eREFERENCES

- e1. Olsson SE, Moller AR: On the incidence and sex ratio of transsexualism in Sweden, 1972–2002. Arch Sex Behav 2003; 32: 381–6.
- e2. Gomez-Gil E, Trilla Garcia A, Godas Sieso T, et al.: [Estimation of prevalence, incidence and sex ratio of transsexualism in Catalonia according to health care demand]. Actas Esp Psiquiatr 2006; 34: 295–302.
- Vujovic S, Popovic S, Sbutega-Milosevic G, Djordjevic M, Gooren L: Transsexualism in Serbia: a twenty-year follow-up study. J Sex Med 2009; 6: 1018–23.
- e4. Perovic SV, Stanojevic DS, Djordjevic ML: Vaginoplasty in male transsexuals using penile skin and a urethral flap. BJU Int 2000; 86: 843–50.
- e5. Salvador J, Massuda R, Andreazza T, et al.: Minimum 2-year follow up of sex reassignment surgery in Brazilian male-to-female transsexuals. Psychiatry Clin Neurosci 2012; 66: 2.
- e6. Johansson A, Sundbom E, Hojerback T, Bodlund O: A five-year follow-up study of Swedish adults with gender identity disorder. Arch Sex Behav 2010; 39: 1429–37.
- Amend B, Seibold J, Toomey P, Stenzl A, Sievert KD: Surgical reconstruction for male-to-female sex reassignment. Eur Urol 2013; 64: 141–9.
- e8. Blanchard R, Legault S, Lindsay WR: Vaginoplasty outcome in male-to-female transsexuals. J Sex Marital Ther 1987; 13: 265–75.
- e9. Giraldo F, Esteva I, Bergero T, et al.: Corona glans clitoroplasty and urethropreputial vestibuloplasty in male-to-female transsexuals: the vulval aesthetic refinement by the Andalusia Gender Team. Plast Reconstr Surg 2004; 114: 1543–50.
- e10. Lawrence AA: Sexuality before and after male-to-female sex reassignment surgery. Arch Sex Behav 2005; 34: 20.
- e11. Lawrence AA: Patient-reported complications and functional outcomes of male-to-female sex reassignment surgery. Arch Sex Behav 2006; 35: 717–27.
- e12. Hage JJ, Karim RB: Sensate pedicled neoclitoroplasty for male transsexuals: Amsterdam experience in the first 60 patients. Ann Plast Surg 1996; 36: 621–4.
- e13. Eicher W, Schmitt B, Bergner CM: Darstellung der Methode und Nachuntersuchung von 50 Operierten. Z Sexualforsch 1991; 4: 14.

- e14. Bentler PM: A typology of transsexualism: gender identity theory and data. Arch Sex Behav 1976; 5: 567–84.
- e15. Jarrar K, Wolff E, Weidner W: Langzeitergebnisse nach Geschlechtsangleichung bei männlichen Transsexuellen. Urologe A 1996; 35: 7.
- e16. Selvaggi G, Monstrey S, Ceulemans P, T'Sjoen G, De Cuypere G, Hoebeke P: Genital sensitivity after sex reassignment surgery in transsexual patients. Ann Plast Surg 2007; 58: 427–33.
- e17. van Noort DE, Nicolai JP: Comparison of two methods of vagina construction in transsexuals. Plast Reconstr Surg 1993; 91: 1308–15.
- e18. Eldh J: Construction of a neovagina with preservation of the glans penis as a clitoris in male transsexuals. Plast Reconstr Surg 1993; 91: 895–900; discussion 901–893.
- e19. Schroder M, Carroll RA: New women: Sexological outcomes of male-to-female gender reassignment surgery. J Sex Educ Ther 1999; 24.
- e20. Rakic Z, Starcevic V, Maric J, Kelin K: The outcome of sex reassignment surgery in Belgrade: 32 patients of both sexes. Arch Sex Behav 1996; 25: 515–25.
- e21. Ross M, Need J: Effects of adequacy of gender reassignment surgery on psychological adjustment: A follow-up of fourteen male-to-female patients. Arch Sex Behav 1989; 18: 8.
- e22. Lief HI, Hubschman L: Orgasm in the postoperative transsexual. Arch Sex Behav 1993; 22: 145–55.
- e23. Lindemalm G, Korlin D, Uddenberg N: Long-term follow-up of "sex change" in 13 male-to-female transsexuals. Arch Sex Behav 1986; 15: 187–210.
- e24. Rubin SO: Sex-reassignment surgery male-to-female. Review, own results and report of a new technique using the glans penis as a pseudoclitoris. Scand J Urol Nephrol Suppl 1993; 154: 1–28.
- e25. Stein M, Tiefer L, Melman A: Followup observations of operated male-to-female transsexuals. J Urol 1990; 143: 1188–92.
- e26. Freundt I, Toolenaar TA, Huikeshoven FJ, Jeekel H, Drogendijk AC: Long-term psychosexual and psychosocial performance of patients with a sigmoid neovagina. Am J Obstet Gynecol 1993; 169: 1210–4.
- e27. Baranyi A, Piber D, Rothenhausler HB: Mann-zu-Frau-Transsexualismus. Ergebnisse geschlechtsangleichender Operationen in einer biopsychosozialen Perspektive. [Male-to-female transsexualism. Sex reassignment surgery from a biopsychosocial perspective]. Wien Med Wochenschr 2009; 159: 548–57.

eBOX 1

Surgical procedure for penile inversion vaginoplasty

- 1. Open the scrotum.
- 2. Remove both testicles, including the spermatic cord, from the superficial inguinal ring.
- 3. Make a circular cut around the skin of the shaft of the penis under the glans and prepare the skin of the shaft of the penis as far as the base of the penis.
- 4. Separate the urethra from the erectile tissue.
- 5. Separate the neurovascular bundle from the erectile tissue.
- 6. Perform bilateral resection of the erectile tissue.
- 7. Create a space for the neovagina between the rectum and urethra or prostate (the prostate is left intact).
- 8. Invert the skin of the shaft of the penis and close the distal end.
- 9. Insert a placeholder into the neovagina (= the inverted skin of the shaft of the penis).
- 10. Create passages for the neoclitoris (former glans penis) and urethra and then fix in place.
- 11. Inject fibrin glue into the neovagina.
- 12. Position the neovagina, including the placeholder.
- 13. Adjust the labia majora.
- 14. During a second operation six to eight weeks after the first, the vaginal entrance is constructed and minor plastic corrections are made if necessary.

Surgery lasts an average of approximately 3.5 hours. Preservation of the neurovascular bundle results in a sensitive clitoroplasty. The most common complications in short-term postoperative recovery include superficial wound healing problems around the external sutures. In the medium and long term there is a risk of loss of depth (23, 24, 30, e15, e23, e25) or breadth (24, 30, e11, e19, e25) of the neovagina in particular. These problems usually result from inconsistent dilatation (e27).

eBOX 2

Questionnaire

- 1. How satisfied are you with your outward appearance?
- A) Very satisfied
- B) Satisfied
- C) Dissatisfied
- D) Very dissatisfied
- 2. How satisfied were you with the gender reassignment surgery process?
- A) Very satisfied
- B) Satisfied
- C) Mostly satisfied
- D) Dissatisfied
- E) Very dissatisfied
- 3. How satisfied are you with the aesthetic outcome of your surgery?
- A) Very satisfied
- B) Satisfied
- C) Mostly satisfied
- D) Dissatisfied
- E) Very dissatisfied

4. How satisfied are you with the functional outcome of your surgery?

- A) Very satisfied
- B) Satisfied
- C) Mostly satisfied
- D) Dissatisfied
- E) Very dissatisfied

5. How satisfied are you with your life now, on a scale from 1 (very dissatisfied) to 10 (very satisfied)?

6. How do you see yourself today?

- A) As a woman
- B) More female than male

- C) More male than female
- D) As a man

7. Do you feel accepted as a woman by society?

- A) Yes, completely
- B) Mostly
- C) Rarely
- D) No/Not sure

8. Has your life become easier since surgery?

- A) Yes
- B) Somewhat easier
- C) Somewhat harder
- D) No

9. Have your expectations of life as a woman been fulfilled?

- A) Yes, completely
- B) Mostly
- C) Mostly not
- D) Not at all

10. How easy is it for you to achieve orgasm?

- A) Very easy
- B) Usually easy
- D) Rarely easy
- C) Never achieve orgasm

11. If you compare your orgasm earlier as a man and now as a woman, what is your orgasm like now?

- A) More intense
- B) Equally/Roughly equally intense
- C) Less intense